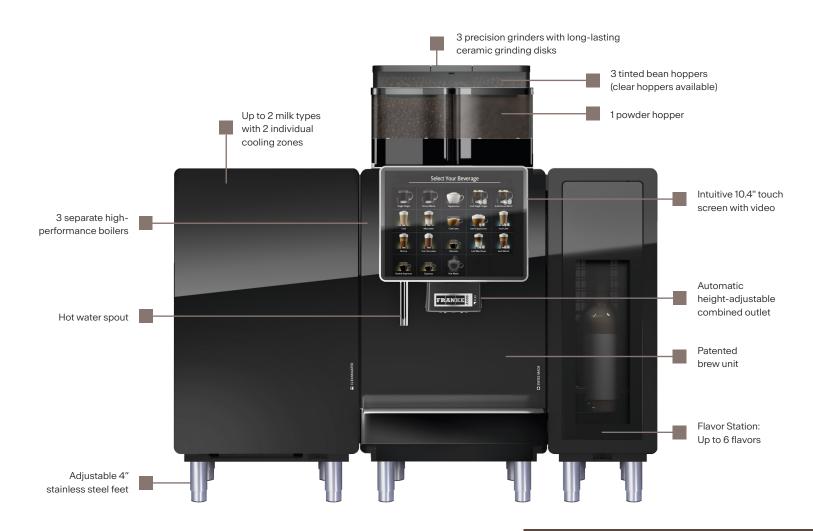


## **A1000 FLEX**



You no longer need to choose! The A1000 FLEX combines the best of both worlds with espresso-based beverages and freshly-brewed coffee in one machine. With integrated features such as the FoamMaster™ milk system for perfectly foamed or steamed milk and our patented iQFlow™ technology that delivers superior coffee extraction, creating the perfect beverage is at your fingertips. The flavor station has 6 different flavors to customize your drink. The 10.4" intuitive and configurable touch screen with video makes the A1000 FLEX a state-of-the-art coffee machine that can always be relied on. Easy to maintain with the CleanMaster™ automatic milk cleaning system. Simply follow the prompts on the display to activate the cleaning process.





IQFlow™
Groundbreaking technology
that extracts more flavor for
unrivaled in-cup-quality.



FoamMaster™ For perfect foam, every time.



Franke Digital Services
A clear view of commercial
and operational performance.

# Coffee and espresso beverages in one machine.





Franke Digital Services
A clear view of commercial
and operational performance.

### 1 1000 FLEX Features

- One pre-set espresso bean hopper & grinder: 2.6 lbs., lockable (position: rear left)
- One pre-set coffee bean hopper (House Blend) & grinder: 2.6 lbs., lockable (position: rear right)
- One pre-set coffee bean hopper (Single-Origin) & grinder: 1.3 lbs., lockable (position: front left)
- One chocolate powder dosing system: approx. 2.6 lbs., lockable (position: front right)
- Cup sensor
- iQFlow<sup>™</sup>
- Automatic height-adjusting dispensing outlet

### **Optional Features:**

Coffee grounds chute

### **Special Order:**

Autosteam Pro (S3) steam wand (automatic milk foaming)

### 2 Milk and Cleaning Systems

- FoamMaster™ (FM): hot and cold milk and milk foam, individually adjustable consistency, integrated cleaning system
- CleanMaster (CM): fully automatic cleaning system with integrated cleaning cartridge and integrated cleaning tank
- For outstanding hygiene and unbeatable simplicity, efficiency, and convenience.

### Milk Capacity:

■ 2 x 1 gallon

### 3 Flavor Station

Automatic dosing station for up to six flavors

### **Flexibility**

Our product portfolio allows various assembly options — tailored to your needs.





UT12



Franke Kaffeemaschinen AG cs-info.ch@franke.com

Franke Coffee Systems GmbH cs-info.de@franke.com

Franke Coffee Systems Americas

cs-coffeesales.us@franke.com

Franke Coffee Systems UK sales@frankecoffeesystems.co.uk

### **Technical Data**

### **Machine models**

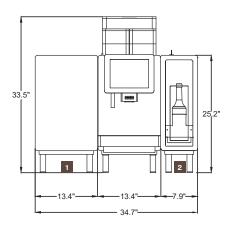
Model A1000 FLEX Specification

208V (30A)

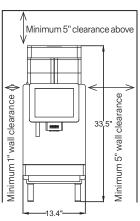
**Electrical Connection** 13.4"W x 33.5"H in x 23.6"D Dimensions 220 lbs (FM CM incl. SU12 CM) Weight (empty)



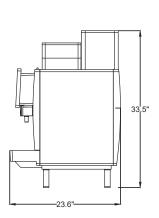
Standard Configuration - Front Profile



### Front Profile and Clearances\*



### Side Profile



### Water quality requirements

Aroma Fresh and pure taste, with no perceptible aroma

Color

**Total Hardness** 70 - 140 ppm (mg/l)

4 - 8 gpg

3 - 6° dH CH (carbonate hardness) Carbonate hardness

50 – 105 ppm (mg/l)  $6.5 - 7.5 \, \text{pH}$ 

Acid content/ph value Chlorine content  $< 0.5 \,\mathrm{mg/l}$ Chloride content < 30 mg/l

TDS 30 - 150 ppm (mg/l)

(Total dissolved solids)

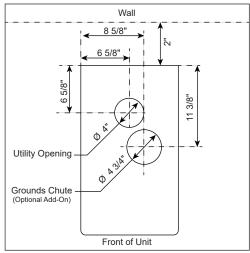
Electrical conductivity 50 - 200 µS/cm (microsiemens)

Iron Content  $< 0.3 \,\mathrm{mg/l}$ 

Water pressure 80 - 800 kPa (0.8 - 8 bar)

Flow rate > 0.1 l/sec < 25°C Water temperature

### Utility and Grounds Chute Openings



### Water connection and drain

3/8" compression fitting, L = 59" Water connection Drain hose 2x Dia = 0.75", L - 78.7"

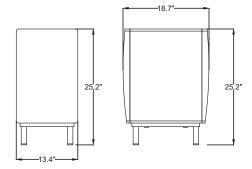
<sup>\*</sup>Clearance applies when milk and flavor systems are mounted under the counter.

### Add-on units

1 Refrigeration unit Electrical connection Dimensions Weight (empty) Color

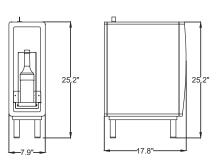
**SU12 CM (12I) (2 Gallon Milk)** 120V (15A) 13.4"W x 25.3"H x 18.7"D Approx. 57 lbs Black





2 Flavor station Electrical connection Dimensions Weight (empty) Color FS6 120V (15A) 7.9"W X 25.2"H X 17.8"D Approx. 48 lbs Black





### Digital services connectivity requirements

OPTION 1			OPTION 2 Additional costs may apply	<b>OPTION 3</b> Limitations may apply
Ethernet/LAN Recommended Option		Requirements et/LAN	Franke Connection KIT Cellular/ WiFi (Modem)	3rd Party Cellular Modem/ WiFi
Internet connection provided to machine over LAN/Ethernet Cable	MQTT	Port 8883	Mobile: Private APN (Roaming partner) 4G  2 x LAN ports to connect  Modem connects up to 2 machines  Wifi capability upon request	Mobile: Cellular or WiFi connection Customer provides modem
	NTP	Port 123		
	HTTPS	Port 443		
	MQTT Websockets	Port 443/ Port 444		

Customer is responsible for all connectivity.



