

FRANKE

Franke UK Limited West Park, MIOC Styal Road Manchester M22 5WB

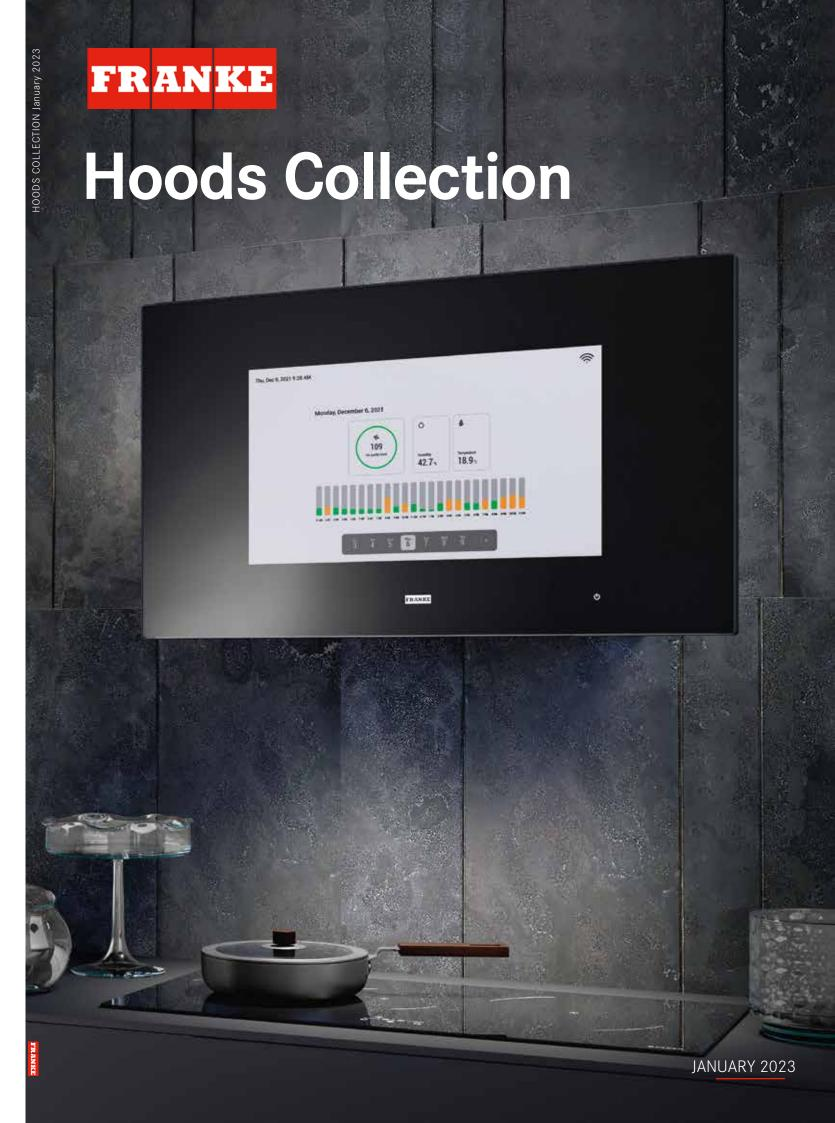
Phone +44 (0)161 436 6280 Fax +44 (0)161 436 2180 Email ks-info.gb@franke.com

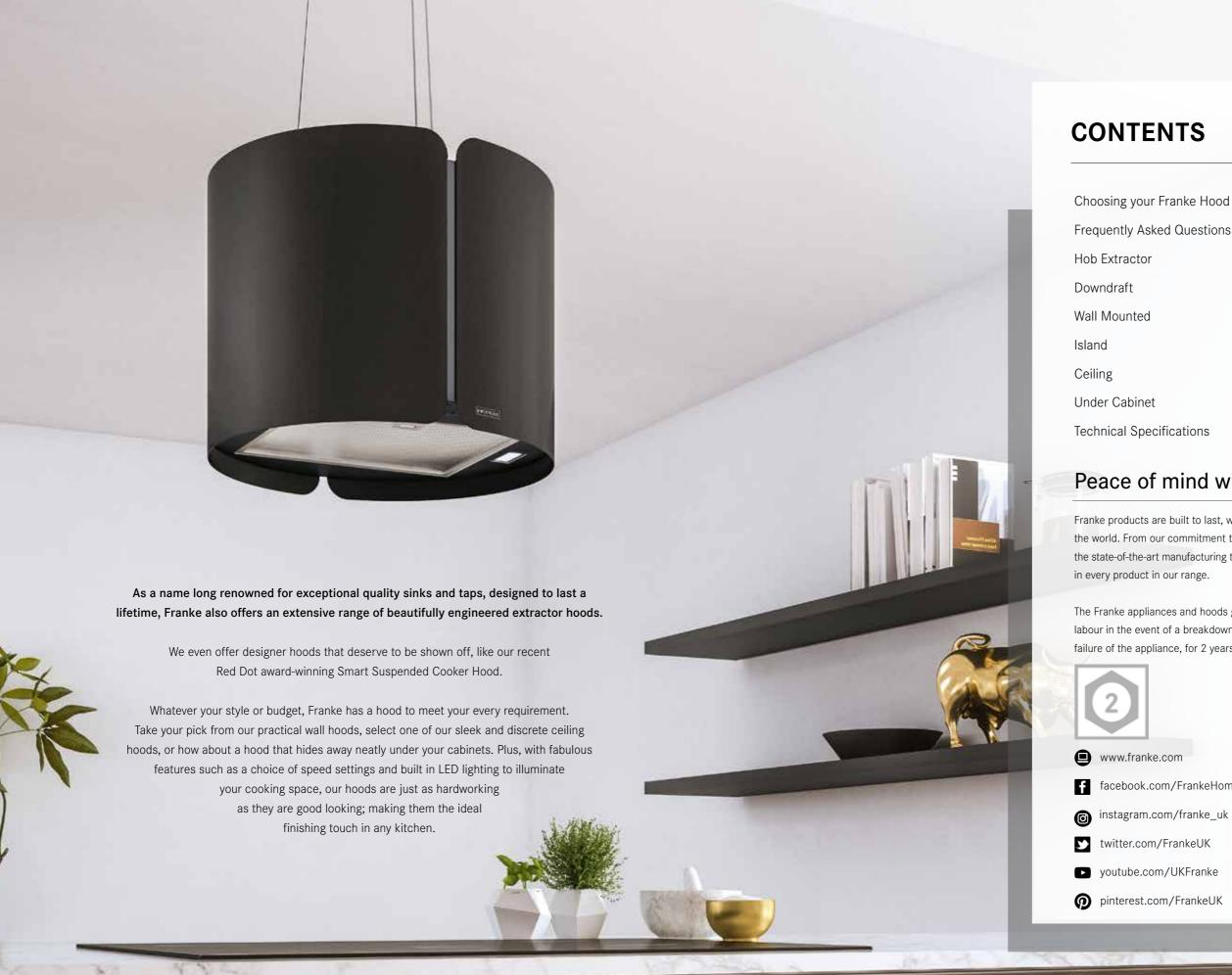
www.franke.com

994.0696.392 HP/01/23

Colours shown are for reference only. All sizes and dimensions are described in cm. Franke hoods are guaranteed against manufacturing defect for 2 years. This guarantee is in addition to and does not affect your statutory rights. For full details see www.franke.co.uk/guarantee. This guarantee will be valid from the date of purchase as shown on the sales invoice. Please keep the invoice for your records. This is a domestic appliance only and will only be validated when it is used in a domestic environment.

The Franke policy is one of continual improvement and Franke reserves the right to alter models and specifications without notice. E & OE. Front cover shows AQ Sense Monitor Hood. Back cover shows Avant Silence Island Hood.





Choosing your Franke Hood Frequently Asked Questions 13 15 16 38 45 50 **Technical Specifications**

Peace of mind with Franke quality

Franke products are built to last, we are one of the top 3 manufacturers in the world. From our commitment to using only the finest quality materials, to the state-of-the-art manufacturing techniques, we have absolute confidence in every product in our range.

The Franke appliances and hoods guarantee covers the cost of parts and labour in the event of a breakdown, caused by mechanical or electrical failure of the appliance, for 2 years from the date of purchase.

- facebook.com/FrankeHomeSolutionsUK

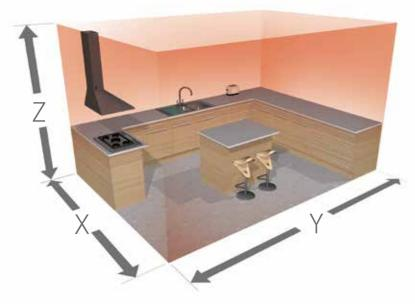
CHOOSING YOUR FRANKE HOOD

What is the right hood for your kitchen size?

Optimum Rate of Airflow

To decide which hood to choose, first calculate the volume of the room. This figure can be arrived at by multiplying room length x width x height. So a kitchen that is $4 \times 4 \times 2.5$ metres has a volume of 40 m^3 . (see diagram).

This room volume figure is then further multiplied by 10 to obtain the optimum rate of airflow for that room, based on the need to change the air ten times an hour. So our kitchen of $40 \,\mathrm{m}^3 \,\mathrm{x} \, 10 = 400$ – meaning it would require an extraction rate of $400 \,\mathrm{m}^3 /\mathrm{h}$ for efficient ventilation of the room. For optimum extraction capability ensure that the hood width is equivalent or greater than the width of your hob.



Typical kitchen volume example:

X = 4m Y = 4m Z = 2.5m

ENERGY LABEL TO HELP YOU MAKE BETTER SAVINGS!

Energy Efficiency Class: This represents a summary of the individual efficiencies listed below. Hoods with the highest ratings consume less energy and are better for the environment.

Annual Electricity Consumption (kWh/Annum): Calculated on the basis of standard hood operating times (1 hour of aspiration and 2 hours of lighting per day).

Fluid Dynamic Efficiency: This shows how much energy is converted by the motor group to produce the air flow.

Lighting Efficiency: This shows how much of the lamp's energy is converted. More light efficient hoods will consume less energy for the same lighting power.

Filter Efficiency: This indicates the filter's capacity to capture and retain grease.

Noise Level: This is measured in dB at the hood's maximum fan speed (not the intensive setting).




HOB EXTRACTOR



This model extracts vapour downwards, discreetly reducing unwanted odours and steam in the kitchen. Made for minamalist kitchens, this extractor is top of the class in efficiency.

WALL-MOUNTED



Venting directly out of the wall, or set to recirculating mode, wall-mounted hoods offer a wide range of styles to suit your individual kitchen, each with innovative features and a premium finish.

CEILING



As the name suggests, the hood is installed directly into the ceiling and represents an understated choice, which can lend a more open feel to a kitchen.

DOWNDRAFT



For those wishing to make a real design statement, or just looking for something a little different, look no further than a downdraft hood. Featuring cutting-edge technology, the hood subtly retracts directly into the kitchen worktop at the touch of a button.

ISLAND



In larger kitchens boasting an island cooking area, an island freestanding hood is the perfect complement to create a focal point for the space.

UNDER CABINET



If space is a priority in your kitchen, a built in extractor hood is the ideal solution. The compact design fits neatly into a wall unit, with space for a spice rack in front. Saving space without compromising on efficiency.



FREQUENTLY ASKED QUESTIONS

1. How should a hood be properly installed?

The hood must be installed at a minimum distance of 65cm from the hob*. We recommend that you do not install it more than 75cm from the hob to properly remove vapours and steam. Choose pipes of 150mm in diameter (or no less than 120mm), with a ducting length of no longer than 3-4 metres, and with a maximum of 2 curves. WARNING: The warranty does not cover any damage caused by failure to observe minimum safety distances.

*This distance varies depending on the model style. Always check the installation manual for the correct measurement.

2. How can I identify my model of hood?

The model of hood is detailed on the label within the product (accessible by removing the metal/grid filters) with a code in the upper right of 7 or 9 digits starting at 63 ..., or a code of 10 digits.

3. How should I clean my hood?

Simply use a soft cloth and a neutral, chlorine-free detergent such as Franke Kitchen Care Cooker Hood Cleaner. Thanks to its professional formulation, Franke Kitchen Care Cooker Hood Cleaner effectively eliminates grease deposits and odours from your cooker hood, ensuring perfect cleanliness inside and out.

4. What is the difference between ducting out and recirculating?

It is preferable to install a hood on an outside wall, as this is the most effective and quiet solution; emitting polluted air outside via ducting, and drawing in new air. However, hoods can be installed onto party walls, or suspended from a ceiling. To install a hood in recycling/recirculating mode (i.e. with no ducting to outside) a Charcoal Filter must also be purchased - these can be obtained from our spare parts department: www.central-services.co.uk.

5. What ducting is recommended for the best extraction performance?

A ducting diameter of 150mm is recommended as the ideal for hoods with a capacity of 300 mc/h or height. If it is not possible to install this diameter of ducting, we recommend a 120mm diameter pipe. Smaller pipes adversely affect the flow rate and noise of the hood.

6. I am buying a 90cm hob - what size hood do I need?

You should purchase a hood no smaller than your hob size, eg when buying a 90cm hob you should purchase a hood measuring at least 90cm.

7. How can I reduce the noise of the hood if excessive?

The noise of a hood is generated by the airflow that passes inside it during operation. The internal components of our hoods have been built so that the airflow finds few obstacles to its passage, with excellent results in terms of effectiveness and low noise emission. An effective way of avoiding the increase in noise is to use, for the outflow of air, well-sized pipes (120-150mm in diameter). Dirty or saturated filters can hinder air flow: Periodic cleaning (or replacement) of filters ensures smooth air flow.

8. How do I perform an extraction test?

Before any "domestic" test, make sure the hood has been installed correctly following the installation steps contained in the instructions manual supplied with the product. This said, an "approximate" test can be performed by switching the hood on parallel to the cooker on which you can boil some water. If the installation is correct and poor extraction is caused by a fault in the product, you should call our technical team on 0161 436 6280.

9. What are the filters? How often do they need to be replaced?

Filters are an integral part of the hood, their maintenance affects the efficiency, safety and noise of the hood. Anti-grease filters protect the engine from the grease contained in vapours extracted by the hood. The metal filters on Franke hoods filter a high level of fat particles. To keep them efficient, just wash them by hand or dishwasher, on average every 2 months. Synthetic filters, possibly on some old models, are not washable and should be replaced when fat impregnated, about every 2 months. The odour filters are activated charcoal cartridges to be installed exclusively on hoods fitted in re-circulatory mode. They are not washable and should be replaced periodically, on average every 3 months. To find the appropriate carbon filter for your hood, see page 54.


10. Where can I order my hood spare parts or Franke Cooker Hood Cleaner from?

You can order spare parts or Franke Kitchen Care Cooker Hood Cleaner from: www.central-services.co.uk

 δ

AQ SENSE RANGE

Constantly monitoring and reacting to your air quality.



Keep the air you breathe clean and the atmosphere in your home pleasant with our innovative AQ-Sense hoods. Designed to constantly monitor indoor air quality and activate automatically when unsafe levels are detected, each model gives you up-to-date air quality information, via the dedicated Franke @ Home Cloud App.

The app also allows you to control each hood's many functions via your phone or tablet; switching aspiration on and off, adjusting extraction speeds or adapting light settings to provide the perfect ambiance.



AIR QUALITY SENSOR

Constantly monitors VOC (Volatile Organic Compounds), air temperature and humidity to ensure your kitchen and home remain a fresh and pleasant environment.



FRANKE @ HOME CLOUD APP

As well as keeping you informed about the air quality in the kitchen, our mobile app allows you to easily control the hood, putting its many functions at your fingertips.



ALEXA* COMPATIBLE

All Franke AQ-Sense hoods are compatible with Amazon Alexa*, allowing you to use voice commands to switch the hood on and off, set the ventilation speed, activate the lights and check air quality, temperature and humidity levels. (*device not included)

Features of AQ SENSE with touch screen



TOUCH SCREEN

21.5" Monitor with built-in browser.



CAMERA

From baby monitors to video doorbells, you can even connect IP or WIFI cameras to our AQ-Sense vertical flat model.



BUILT-IN BROWSER

Web browser allows you to access a world on online content directly from your hood - watch step-by-step cooking videos, play your favourite music, check the weather or catch up with the



MULTIPLE TIMERS

Manage several timers at the same





AUTO FUNCTION

Automatically runs the hood at the minimum speed, for a few minutes each hour, to keep the atmosphere in your home fresh, right around the clock.



YOUR PICTURES

Customise the background and browse your favourite images.



SOUND PRO

Enjoy the peace of cooking




As kitchens become places for meeting and sharing moments at home, hoods increasingly need to combine high performances with silent motors. Following in-depth studies and extensive research, Franke was able develop a solution: Sound PRO.

FLUID DYNAMIC OPTIMISATION

Thanks to an innovative design, the new motor significantly reduces turbulence and vortex of the internal air flow.

NOISE REDUCTION AND SOUND QUALITY OPTIMISATION

At maximum power, the new technology limits the noise threshold of the hood up to -6db*, but it doesn't stop there. It also optimises the sound produced, reducing the disturbance caused by high frequencies.







HOB EXTRACTOR & DOWNDRAFT

Offering the ultimate in discreet extraction, both the hob extractor and the downdraft are cleverly integrated within the kitchen units.

NEW MARIS 2GETHER

Black with Cast Iron Grid

- 4 induction zones
- 2 flexi zones for big pans
- Direct touch control with one slider Dishwasher-proof grease filter
- 9 levels plus booster function
- Timer for all zones
- Grease efficiency class B
- Easy to clean

The Maris Hob Extractor powerfully extracts up to 700 m³/h of air from around pots and pans located in the hob's four cooking zones. Thanks to the flush-mounted robust cast-iron grid the hood is durable and heat-resistant, with an elegant black glass design which is flawlessly integrated into the worktop.



Black FMA 839 HI FUN: 340.0595.364



Priced at £2258

nstallation type	Hob Extractor
ecirculating extraction	Yes
oucted extraction	Yes
lear venting	N/A
nergy class	A++
xtraction speeds	8 + 2 intensive levels
controls	Capacitative Touch
emote control	N/A
Notor type	Multifan A++
asy-fit	N/A
Charcoal Filter (p55)	Not Included
ighting	N/A

EXTRACTION PERFORMANCE

Speed	Minimum N	Maximum	Intensive 1	Intensive 2
Air capacity (m³/h)	245	505	700	550
Input	35	125	220	140
Noise level (dB)	51	65	72	66



More advanced induction function,

improved temperature level variation

White

Standard heat

level control

Red

Hob Platform

Display/

Lighting

See page 59 for information on the aspiration kit and recirculating plinth kits

13

Powndraft
Hob Extractor



FEATURES



Black with Cast Iron Grid

- 4 Induction zones
- Bridge cooking zones
- Childproof lock
- Hood automatically turns on when hob is in use
- Max Total Power: 7545 kW without power limit

The Mythos 2gether sits flush with the worktop, making it easy to slide your pans across each zone. The compact motor design saves space in the cabinet and is fully waterproof, offering complete safety.



Installation type	Hoh F	xtractor			
		-ALI dULUI			
Recirculating extraction					
Ducted extraction	Yes				
Rear venting	N/A	N/A			
Energy class	A++				
Extraction speeds	8 + 2	intensive levels			
Controls	Capa	Capacitative Touch			
Remote control	No	No			
Motor type	Multif	Multifan++			
Easy-fit	N/A	N/A			
Charcoal Filter (p55)	Not in	Not included			
	112.0	112.0548.447 or 112.0548.448			
Lighting	N/A	N/A			
EXTRACTION PERFO	RMANCE				
Speed	Minimum	Maximum	Intensive		
Air capacity (m ³ /h)	245	505	700		
Innut	35	125	220		
Input					



Input

Noise level (dB)

DOWNDRAFT

Black Glass with Stainless Steel

The motorised Downdraft hood allows for an unobtrusive, subtle kitchen style. The motor is situated in the cabinet underneath the hob which can be vented externally, or in recirculating mode.



Priced at £1570

FEATURES				
Installation type	Down	draft		
Recirculating extraction	n Yes			
Ducted extraction	Yes			
Rear venting	N/A			
Energy class	В			
Extraction speeds	4+ Bo	ost		
Controls	Capacitative Touch			
Remote control	No			
Motor type	Energ	y 800+		
Easy-fit	N/A			
Charcoal Filter (p55)	Not In	cluded		
	112.0	262.703		
Lighting	LED b	ar		
EXTRACTION PERFO	RMANCE			
Speed	Minimum	Maximum	Intensive	
Air capacity (m ³ /h)	160	420	670	

65

38

190

57

270

69



NEW AQ SENSE MONITOR

The AQ Sensor Wall Hood will constantly monitor the air quality within your kitchen and adjust the ventilation to suit. It will measure temperature, humidity and the presence of VOC's (volatile organic compounds which are harmful to health) and adjust accordingly. The AQ Sensor Wall Hood also boasts WIFI connectivity and 21" colour touch

screen to enable you to watch your favourite videos and recipes via a web browser while you are cooking.

This hood is also app-enabled allowing you to control the settings via your mobile phone, or alternatively use Amazon Alexa!



Black KAS A80 BK Z1 FUN: 330.0657.269

Priced at £3870



Installation type	Wall
Recirculating extraction	Yes
Ducted extraction	Yes
Rear venting	N/A
Energy class	A
Extraction speeds	3+i
Controls	Touch, Vocal control, Mobile APP
Remote control	Yes - optional
Motor type	SPA+
Easy-fit	N/A
Charcoal Filter (p55)	Not Included
	112.0157.240
Lighting	LED x 2

Speed	Minimum	Maximum	Intensive
Air capacity (m³/h)	280	550	740
Input	150	240	250
Noise level (dB)	48	62	67









17

For more information, please see page 8

NEW AQ SENSE VERTICAL Black

The AQ Sense Vertical Wall Hood will ensure your kitchen is clean and safe. By monitoring humidity, and levels of VOC's (volatile organic compounds) this hood will auto-activate when acceptable levels are exceeded.

Operating the hood could not be simpler and can be contolled by your mobile phone app or even by talking to your Amazon Alexa!



Metallic Glass FVAS A80BK FUN: 330.0657.270

Priced at **£1290**



Installation type	Wall
Recirculating extraction	Yes
Ducted extraction	Yes
Rear venting	No
Energy class	A+
Extraction speeds	3+i
Controls	Touch, Vocal control, Mobile APP
Remote control	Yes - optional
Motor type	SPA+
Easy-fit	No
Charcoal Filter (p55)	Not Included
	112.0157.240
Lighting	LED x 2

EXTRACTION PERFORMANCE

Speed	Minimum	Maximum	Intensive
Air capacity (m³/h)	300	620	770
Input	150	240	250
Noise level (dB)	48	63	68










For more information, please see page 8






MARIS FREE

Metallic Glass

A true work of art, each Maris Free hood is a unique design statement. The wave effect is created by hand, making each hood an exclusive design, offering a 'work of art' for your kitchen wall. An Italian handmade metallic glass finish that pairs up beautifully with the Maris Free tap.

Wall-mounted, it can be fitted in ducted or recirculatory mode and incorporates double vented extraction, where the front panel can be opened for extra ventilation.





Metallic Glass

MARIS FREE 80 FUN: 330.0542.181

Priced at £1329

Chimney Kit: 112.0512.465 £200

nstallation type	Wall
Recirculating extraction	Yes
Ducted extraction	Yes
Rear venting	No
Energy class	А
Extraction speeds	3+i
Controls	Capacitative Touch
Remote control	No
Motor type	Nautilus
Easy-fit	No
Charcoal Filter (p55)	Included
	112.0512.466
Lighting	LED x 2

Speed	Minimum	Maximum	Intensive
Air capacity (m³/h)	240	460	570
Input	100	125	135
Noise level (dB)	53	69	73







An ideal blend of stylish design and practical performance, the Maris Drip Free Hood not only tackles odours but also combats condensation – preventing droplets from falling onto the hob.

The simple touch of a button activates the hood's drip free thermo-resistance function, directly tackling moisture and ensuring units and surfaces are safe from water damage. Additionally, hoods feature a recirculating mode plus odour eliminating charcoal filter to keep kitchens smelling fresh throughout the day.

Consisting of a single glass panel design with no hinges or gaps, the Maris Drip Free Hood is easy to clean and promotes greater hygiene in the kitchen. For visibility and easy operation, the hood features a glossy black control panel while the main section is a textured matt finish that contributes to its 'always dry' look.

Comes complete with chimney kit.



Black FVAD A90 BK MATT FUN: 330.0657.418

Priced at £1183



Exclusive design combining together matt and glossy black. The control panel is glossy while the lower section is matt to hide finger prints.

DRIP FREE THERMO-RESISTANCE BUTTON

At the touch of a button the heated glass panel stops condensation while the shape of the frontal filter area prevents drips forming. A simple touch of a button takes care of condensation, ensuring nothing drips down onto the hob or into your food.



FEATURES	
Installation type	Wall
Recirculating extraction	Yes
Ducted extraction	Yes
Rear venting	No
Energy class	A
Extraction speeds	3+i
Controls	Capacitative Touch
Remote control	N/A
Motor type	SPA+
Easy-fit	No
Charcoal Filter (p55)	Included
	112.0016.755
Lighting	LED x 2

EXTRACTION PERFORMANCE

Speed	Minimum	Maximum	Intensive
Air capacity (m³/h)	290	600	740
Input	150	240	250
Noise level (dB)	48	56	68

Wall-Mounted
Wall-Mounted





Adding a touch of understated class to any kitchen, these hoods are designed to satisfy all possible requirements for style, practicality and functionality, combining high performance with the bonus of a silent motor. Thanks to an innovative design, the new motor significantly reduces the turbulence of the internal air flow. Also includes additional adjustable light temperature control 3000K and 24 hour air circulation mode.





Stainless Steel/Black

FTLN H45 X/BK GLASS A90 FRK FUN: 325.0657.267

Priced at £1075

Chimney Extension: 112.0017.983 £156

nstallation type	Wall
Recirculating extraction	Yes
Ducted extraction	Yes
Rear venting	No
Energy class	A+
Extraction speeds	3+i
Controls	Capacitative Touch
Remote control	N/A
Motor type	SPA++
Easy-fit	No
Charcoal Filter (p55)	Included
	112.0016.756
Lighting	LED x 2

EXTRACTION PERFORMANCE

Speed	Minimum	Maximum	Intensive
Air capacity (m ³ /h)	285	470	750
Input	165	240	270
Noise level (dB)	48	57	68

Wall-Mounted





Black Glass

UPDATED MARIS Chimney Kit: 112.0285.288 £84

A stunning angled glass design with dot matrix display available in three sizes with light intensity options, suitable for ducting vertically.



Priced at £906





Priced at £968





Priced at £1028

Black FMA 907 BK FUN: 330.0550.059




FEATURES

Installation type Wall Recirculating extraction Yes **Ducted extraction** Yes Yes Rear venting Energy class A+ Extraction speeds 3+i Capacitative Touch Controls No Remote control SPA++ Motor type Easy-fit No Charcoal Filter (p55) Included 112.0016.755 LED x 2 Lighting

EXTRACTION PERFORMANCE

Speed	Minimum	Maximum	Intensive
Air capacity (m³/h)	280	470	800
Input W	160	230	270
Noise level (dB)	48	57	69



TRENDLINE PLUS

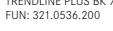
Matt Black or Oyster

With a choice of modern Matt Black or On-Trend Oyster colours, add a touch of urban style to your kitchen with the Trendline Plus.



Priced at £719

Matt Black TRENDLINE PLUS BK 70





Priced at £719

Oyster

TRENDLINE PLUS OY 70 FUN: 321.0536.201





FEATURES Installation type Wall Recirculating extraction Yes **Ducted extraction** Yes Rear venting No Energy class В Extraction speeds Controls Rotary Remote control No Motor type SPA+ Easy-fit No Charcoal Filter (p55) Not Included 112.0016.755 LED x 2 Lighting **EXTRACTION PERFORMANCE**

Minimum Speed Maximum Intensive Air capacity (m³/h) 280 420 600 150 Input 200 250 45 52 62 Noise level (dB)

Wall-Mounted Wall-Mount





Black or White with Stainless Steel

Quietly does it with the energy efficient Evo Plus which boasts powerful extraction and a low noise rating. This hood is also supplied with both carbon filter & chimney kit to suit any installation

For up to date pricing, please go to franke.co.uk/brochures



FEATURES Installation type Wall Recirculating extraction Yes **Ducted extraction** Yes Rear venting No Energy class Α Extraction speeds 3+i Controls Capacitative Touch No Remote control Motor type SPA+ Easy-fit No Charcoal Filter (p55) Included 112.0016.755 LED x 2 Lighting Chimney Included **EXTRACTION PERFORMANCE** Minimum Speed Maximum Intensive 770 Air capacity (m³/h) 300 620 Input W 150 240 250 48 63 68 Noise level (dB)



60→

White with Stainless Steel FPJ 625 V WH/SS FUN: 330.0590.441

Priced at £602



60

Black with Stainless Steel FPJ 625 V BK/SS FUN: 330.0590.444

Priced at £602





White with Stainless Steel FPJ 725 V WH/SS FUN: 330.0590.442

Priced at £640





Black with Stainless Steel FPJ 725 V BK/SS FUN: 330.0590.445

Priced at £640





White with Stainless Steel FPJ 925 V WH/SS FUN: 330.0590.443

Priced at £696

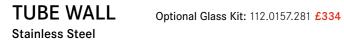


90

Black with Stainless Steel FPJ 925 V BK/SS FUN: 330.0590.446

Priced at £696





A slim design to maximise workspace in smaller kitchens, with a compact 37cm width. This hood also boasts perimetric extraction for superior efficiency.



Stainless Steel FTU PLUS 3707 XS FUN: 335.0590.492

Priced at £602

FEATURES	
Installation type	Wall
Recirculating extraction	Yes
Ducted extraction	Yes
Rear venting	No
Energy class	A
Extraction speeds	3+i
Controls	Push Button
Remote control	Yes - Optional
Motor type	SPA+
Easy-fit	No
Charcoal Filter (p55)	Not Included
	112.0016.756
Lighting	LED x 2

Speed	Minimum	Maximum	Intensive
Air capacity (m ³ /h)	280	570	700
Input	150	240	250
Noise level (dB)	48	65	69



SMART DECO

Green, Soft Grey or Mustard

The on-trend hood for a splash of colour. Its modern truncated-cone shape will establish a cosy atmosphere in your kitchen. Add an industrial aesthetic with the angled chimney kit.



Priced at £598

Green FSMD 508 GN FUN: 335.0589.427



Priced at £598

Soft Grey FSMD 508 GY FUN: 335.0589.426



Priced at £598

Mustard FSMD 508 YL FUN: 335.0589.428



Installation type	Wall
Recirculating extraction	Yes
Ducted extraction	Yes
Rear venting	No
Energy class	A
Extraction speeds	3
Controls	Rotary
Remote control	No
Motor type	SP 600 A+
Easy-fit	No
Charcoal Filter (p55)	Included
	112.0016.755
Lighting	LED Bar

Speed	1 Minimum	2	3 Maximum
Air capacity (m ³ /h)	270	370	630
Input	150	200	250
Noise level (dB)	47	54	65







Stainless Steel FDF EV8 60 XS FUN: 325.0599.575

Priced at £343





Stainless Steel FDF EV8 70 XS FUN: 325.0599.576

Priced at £349





Stainless Steel FDF EV8 90 XS FUN: 325.0599.549

Priced at £363





Black FDF EV8 90 BK FUN: 325.0599.574

Priced at £395

33

FORMAT 45

Stainless Steel or Black

A great value professional T-Shape hood available in Stainless Steel or Black finishes.

For up to date pricing, please go to franke.co.uk/brochures



nstallation type	T-Shape Wall
Recirculating extraction	Yes
Ducted extraction	Yes
Rear venting	No
Energy class	В
Extraction speeds	3+i
Controls	Push button
Remote control	No
Motor type	SP 800
Easy-fit	No
Charcoal Filter (p55)	Not included
	112.0016.756
Lighting	LED x 2

EXTRACTION PERFORMANCE

Speed	Minimum	Maximum	Intensive
Air capacity (m ³ /h)	290	610	710
Input	130	210	250
Noise level (dB)	50	66	69

Wall-Mounted Wall-Mounted





Stainless Steel

Great looks meet great value in this timeless curved glass and Stainless Steel design that will suit all kinds of kitchens.



Stainless Steel FGC 625 XS NP

Priced at £340



Stainless Steel FGC 725 XS NP FUN: 325.0591.035





Stainless Steel FGC 925 XS NP FUN: 325.0591.036

Priced at £363



T-Shape Wall Installation type Recirculating extraction Yes **Ducted extraction** Yes Rear venting No В **Energy class** 3+i Extraction speeds Controls Push button No Remote control SP 800 Motor type Easy-fit Yes Charcoal Filter (p55) Not Included 112.0016.756 LED x 2 Lighting

FEATURES EXTRACTION PERFORMANCE Minimum Speed Intensive Maximum Air capacity (m³/h) 300 600 700 Input 130 210 210 52 67 70 Noise level (dB)



T-GLASS NICE

Stainless Steel

A stylish hood at a very affordable price. It's easy to fall for this straight cutting edge glass design.



Stainless Steel FGL 625 XS NP FUN: 325.0590.997

Priced at £327



Stainless Steel FGL 925 XS NP FUN: 325.0590.996

Priced at £363



Installation type	T-Shape Wall
Recirculating extraction	Yes
Ducted extraction	Yes
Rear venting	No
Energy class	В
Extraction speeds	3+i
Controls	Push button
Remote control	No
Motor type	SP 800
Easy-fit	Yes
Charcoal Filter (p55)	Not Included
	112.0016.756
Lighting	LED x 2

Speed Minimum Maximum Intensive Air capacity (m³/h) 300 600 700 Input 130 210 250 Noise level (dB) 52 67 70

Wall-Mounted



GAVIA

Stainless Steel or Black

Get the best atmosphere in your kitchen with this great value, wall-mounted cooker hood.



Stainless Steel

FDL 665XSL 1 FUN: 320.0521.537

Priced at £220



Stainless Steel

FDL 965XSL 1 FUN: 320.0521.538

Priced at £233



FDL 665 BK FUN: 320.0588.862

Priced at £240



Black

FDL 965 BK FUN: 320.0595.095

Priced at £252



FEATURES

Recirculating extraction Yes Ducted extraction Yes Rear venting No Energy class D Extraction speeds 3 Controls Round Push Button	
Rear venting No Energy class D Extraction speeds 3 Controls Round Push Button	
Energy class D Extraction speeds 3 Controls Round Push Button	
Extraction speeds 3 Controls Round Push Button	
Controls Round Push Button	
Demote control	S
Remote control No	
Motor type SP 400	
Easy-fit No	
Charcoal Filter (p55) Not Included	
112.0016.755	
Lighting LED x2	

EXTRACTION PERFORMANCE

Speed	1 Minimum	2	3 Maximum
Air capacity (m³/h)	240	320	400
Input	70	90	120
Noise level (dB)	53	60	63



JOY

Stainless Steel

Experience the happiness of a fresh smelling kitchen with this Stainless Steel hood, which will make the perfect addition to any modern kitchen at an extremely affordable price.



Stainless Steel FJO 624 XS FUN: 320.0545.169

Priced at £141



Stainless Steel FJO 924 XS FUN: 320.0545.172

Priced at £162



Recirculating extraction	Yes
Ducted extraction	Yes
Rear venting	No
Energy class	D
Extraction speeds	3
Controls	Square Push Buttons
Remote control	No
Motor type	New Smile 450
Easy-fit	No
Charcoal Filter (p55)	Not Included
	112.0067.942
Lighting	I FD x2

T-Shape Wall

EXTRACTION PERFORMANCE

FEATURES

Installation type

Speed	Minimum	Maximum	Intensive
Air capacity (m³/h)	255	330	430
Input	95	125	145
Noise level (dB)	58	62	67

SOUND PRO HUSH, it's cooking time! As kitchens become places for meeting and sharing moments at home, hoods increasingly need to combine high performances with silent motors. Following in-depth studies and extensive research, Franke was able develop a solution: Sound PRO. **NOISE REDUCTION AND SOUND QUALITY OPTIMISATION** At maximum power, the new technology limits the noise threshold of the hood up to -6db*, but it doesn't stop there. It also optimizes the sound produced, reducing the disturbance caused by high frequencies. ISLAND Space enhancing Island hoods provide a wonderful focal point in the kitchen

NEW AVANT SILENCE Stainless Steel/Black

A striking combination of power, quietness and innovative technology, without any compromise on design.





Stainless Steel/Black FTLN I H45 X/BK GLASS A90 FUN: 325.0657.268

Priced at £1505

FEATURES Installation type Island Recirculating extraction Yes **Ducted extraction** Yes Rear venting No **Energy class** A+ Extraction speeds 3+i Controls Capacitative touch Remote control N/A SPA++ No Included 112.0016.756 LED x 4 Lighting

EXT	RACTION PERFOR	RMANCE

Speed	Minimum	Maximum	Intensive
Air capacity (m ³ /h)	285	470	750
Input	165	240	270
Noise level (dB)	48	57	68

Motor type Easy-fit

Charcoal Filter (p55)

Speed	Minimum	Maximum	Intensive
Air capacity (m³/h)	285	470	750
Input	165	240	270
Noise level (dB)	48	57	68



NEW SMART SUSPENDED

Stainless Steel, White or Black

This new suspended cooker hood is distinguished by clean, simple shapes, synonymous with a modern design.

Available in three chic finishes; Matt black, Matt White and Stainless Steel, combine sleek design with cutting edge technology. They will make a real statement in the modern home, whilst making light work when it comes to keeping kitchens steam and odour free.





Stainless Steel FSMS F42 SS/BK MATT FUN: 345.0654.870

Priced at £1064





FSMS F42 WH MATT FUN: 345.0654.932

Priced at £1064





FSMS F42 BK MATT FUN: 345.0654.933

Priced at £1064

FEATURES

Installation type	Island
Recirculating extraction	Yes
Ducted extraction	No
Rear venting	No
Energy class	A
Extraction speeds	3+i
Controls	Push button
Remote control	N/A
Motor type	SPA+
Easy-fit	No
Charcoal Filter (p55)	Included
	112.0016.755
Lighting	LED x 2

EXTRACTION PERFORMANCE

Speed	Minimum	Maximum	Intensive
Air capacity (m³/h)	270	580	740
Input	150	240	250
Noise level (dB)	53	66	70





Whichever way you look at it, Tube Island is an all-round fantastic addition to any kitchen, with a compact 37cm width.

Stainless Steel

FTU PLUS 3707 IXS

FUN: 335.0591.195

Priced at £966



FEATURES Installation type Island Recirculating extraction Yes **Ducted extraction** Yes Rear venting No Energy class Α Extraction speeds 3+i Controls Push Button Remote control Yes - optional Motor type EVO Plus Easy-fit Yes Charcoal Filter (p55) Not Included 112.0016.756 LED Lighting **EXTRACTION PERFORMANCE**

Speed	Minimum	Maximum	Intensive
Air capacity (m³/h)	290	570	670
Input W	190	255	270
Noise level (dB)	52	66	70



FEATURES

T-GLASS LINEAR ISLAND

Stainless Steel

A great value T-shape stainless steel and glass island hood, with superior extraction. \cdot



Installation type	T-Shape Island	
Recirculating extraction	Yes	
Ducted extraction	Yes	
Rear venting	No	
Energy class	В	
Extraction speeds	3+i	

Controls Push Button Remote control No Motor type SP 800 Easy-fit No Charcoal Filter (p55) Not Included 112.0016.756

LED x 4 Lighting

EXTRACTION PERFORMANCE

Speed	Minimum	Maximum	Intensive
Air capacity (m³/h)	300	600	700
Input	130	210	250
Noise level (dB)	52	67	70



T-GLASS CURVED ISLAND

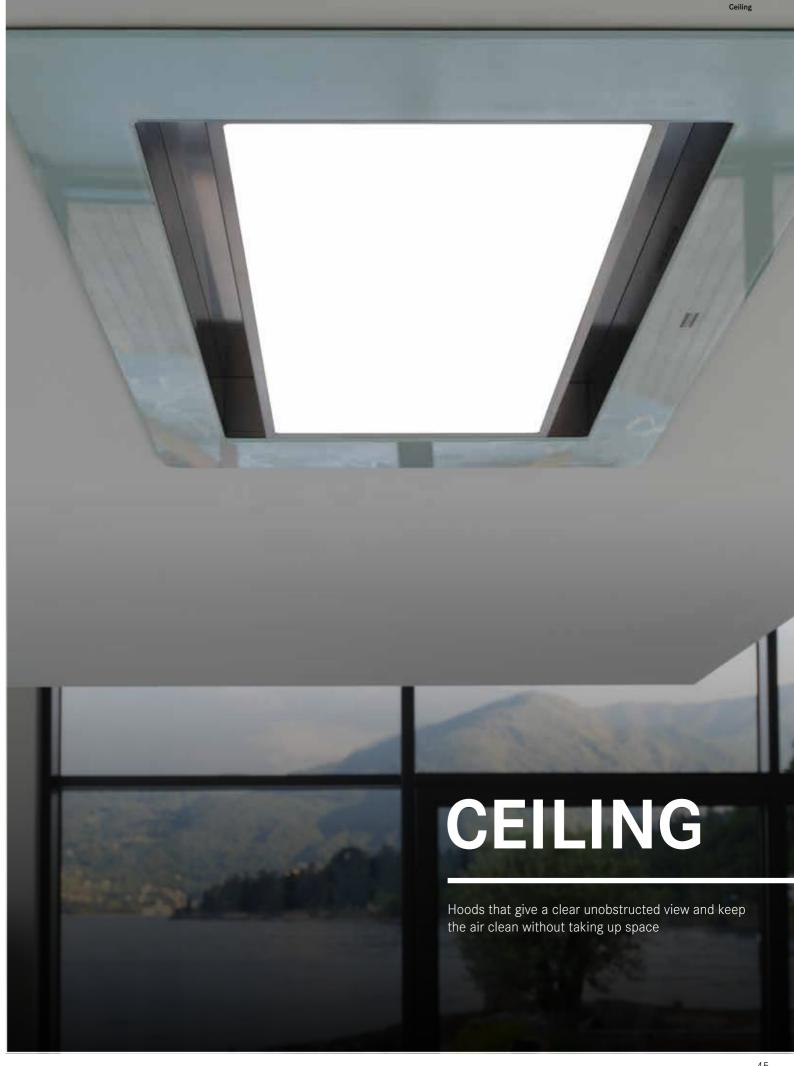
Stainless Steel

Built for powerful, efficient extraction be tempted by the cool curves and great value of this appealing island hood.

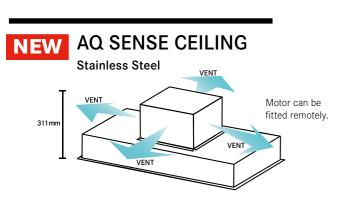


Installation type	T-Shape Island
Recirculating extraction	Yes
Ducted extraction	Yes
Rear venting	No
Energy class	В
Extraction speeds	3+i
Controls	Push Button
Remote control	No
Motor type	SP 800
Easy-fit	No
Charcoal Filter (p55)	Not Included
	112.0016.756
Lighting	LED x 4

Speed	Minimum	Maximum	Intensive
Air capacity (m ³ /h)	300	600	700
Input	130	210	250
Noise level (dB)	52	67	70







The AQ-Sense Ceiling hood keeps the air in your home clean constantly monitoring air quality and activating automatically if unsafe levels are detected. Constantly monitors VOC (Volatile Organic Compounds), air temperature and humidity to ensure your kitchen and home remain a fresh and pleasant environment. There's an auto and 24 hour function, Franke Cloud App and is also Alexa compatible so controlling the hood is easy with either voice or remote control.



Priced at £1720

Stainless Steel FCAS A90 XS FUN: 350.0657.264



Input

Noise level (dB)

Recirculating extraction Yes Ducted extraction Yes Rear venting No Energy class A Extraction speeds 3+i Controls Vocal control, Mobile	
Rear venting No Energy class A Extraction speeds 3+i	
Energy class A Extraction speeds 3+i	
Extraction speeds 3+i	
Controls Vocal control, Mobile	
	APP
Remote control Yes - Included	
Motor type SPA+	
Easy-fit Yes	
Charcoal Filter (p55) Not Included	
112.0016.755	
Lighting LED x 2	

150

48

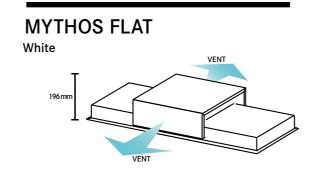
240

56

250

68





The premium ceiling hood with large illuminated panel displays a warm to cool white light to set the mood in the room. The overall height is a slim 20cm, allowing easy installation into tight ceiling spaces.



Speed

Input W

Air capacity (m³/h)

Noise level (dB)

White

FMYCF 906 WH FUN: 350.0518.554

FEATURES	
Installation type	Ceiling
Recirculating extraction	Yes
Ducted extraction	Yes
Rear venting	No
Energy class	A
Extraction speeds	3+i
Controls	Remote
Remote control	Yes - Included
Motor type	Radical Brushless
Easy-fit	No
Charcoal Filter (p55)	Not Included
	112.0339.360
Lighting	LED Panel
EXTRACTION PERFORMA	ANCE

Minimum

320

40

64

Maximum

560

120

69

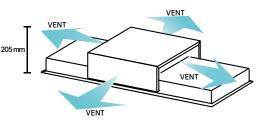
Intensive

640

145







This versatile design blends seamlessly into the kitchen ceiling to provide powerful extraction as well as style. ideal for sitting above a large hob or above an island unit. Now with a compact 200mm high motor for a more flexible installation, and available in two colour options.

FEATURES												
Installation type	Ceilin	g										
Recirculating extraction	n Yes											
Ducted extraction	Yes											
Rear venting	No											
Energy class	A+											
Extraction speeds	3+i											
Controls	Remo	Remote										
Remote control	Yes - i	ncluded										
Motor type	MULT	MULTIFAN A++										
Easy-fit	No	No										
Charcoal Filter (p55)	Not In	cluded										
	112.03	339.360										
Lighting	LED x	4										
EXTRACTION PERFO	RMANCE											
Speed	Minimum	Maximum	Intensive									
	400	540	700									

EXTRACTION PERFORMANCE Speed Minimum Maximum Intensive Air capacity (m³/h) 190 510 700 Input 10 80 220 Noise level (dB) 43 66 72





ATMOS STEAM OFF

Stainless Steel/Glass

Condensation free comfort, as the Atmos Steam Off actively captures condensation and cooking fumes. Easy installation into the cabinet, with only minor modifications required.



Stainless Steel/Glass ATMOS 604 FUN: 305.0504.069

Priced at £906





Stainless Steel/Glass ATMOS 904 FUN: 305.0504.066

Priced at £953





Note: Patented Steam Control Function to reduce and relieve condensation.

FEATURES												
Installation type	Built-	n										
Recirculating extraction	Yes	Yes										
Ducted extraction	Yes											
Rear venting	No											
Energy class	А											
Extraction speeds	3+i											
Controls	Butto	Buttons										
Remote control	Yes -	Yes - Optional										
Motor type	Energ	Energy C										
Easy-fit	Yes	Yes										
Charcoal Filter (p55)	Not Ir	ncluded										
	112.0	542.064 £50										
Lighting	LED x	2										
EXTRACTION PERFO	RMANCE											
Speed	Minimum	Maximum	Intensive									
Air capacity (m³/h)	140	320	430									
Input W	80	100	125									
Noise level (dB)	52	66	70									



NEW BOX PLUS PREMIUM

Stainless Steel

Minimalistic design with no visible controls for a perfect cleanability and features remote and voice control. Its adjustable white LED lighting makes it an elegant and exceptionally efficient choice.

Cooks can also link the Box Flush Premium to any Alexa or Google Home compatible device, allowing access to some features using just voice - leaving hands free to focus on the cooking.







- Alexa compatible
- Flush mounted
- 24 hour circulation mode
- 30 minute delay mode
- Grease filter alarm
- · Adjustable light intensity
- · Adjustable light temperature



Stainless Steel

Priced at £645

FBFP XS A52 FUN: 305.0665.368







Stainless Steel FBFP XS A70 FUN: 305.0665.369





To seamlessly fit within stylish home kitchens

With a flush frame design that integrates seamlessly into cabinets, Box Flush hoods are the perfect fit for your home and style.

Designed for intuitive operation, these powerful built-in hoods feature slim LED lighting and have no protruding buttons or controls. This improves the overall aesthetics and is easy to clean and maintain.

There's a choice of two models - our B energy rated Box Flush Evo model featuring flush controls available in Stainless Steel, Matt Black or White Matt finishes. Or our A energy rated Box Flush Premium model with remote and voice control, in Stainless Steel.

Featuring 3 speed settings plus a boost to quickly take care of steam and odours, the subtle yet stylish Box Flush ensures nothing gets in your way when cooking.

FEATURES BOX FLUSH PREMIUM 52cm Installation type Built-In Recirculating extraction Yes **Ducted extraction** Yes Rear venting No Energy class Extraction speeds 3+i Controls Touch, Vocal control, Mobile APP Yes - included Remote control Motor type SPA+ Easy-fit Yes Charcoal Filter (p55) Not Included 112.0016.755 Lighting LED Bar **EXTRACTION PERFORMANCE** Speed Maximum Intensive Air capacity (m³/h) 260 580 670 Input W 150 250 240 Noise level (dB) 54 69

Installation type	Built-I	n			
Recirculating extraction	Yes				
Ducted extraction	Yes				
Rear venting	No				
Energy class	Α				
Extraction speeds	3+i				
Controls	Touch	, Vocal control,	Mobile APP		
Remote control	Yes - i	ncluded			
Motor type	SPA+				
Easy-fit	Yes				
Charcoal Filter (p55)	Not In	ıcluded			
	112.0	016.755			
Lighting	LED E	3ar			
EXTRACTION PERFO	RMANCE				
Speed	Minimum	Maximum	Intensive		
Air capacity (m³/h)	290	610	720		
Input W	150	240	250		
Noise level (dB)	47	64	68		

Under Cabinet Under



NEW BOX EVO

and efficient choice.

Black/White or Stainless Steel

The Box Flush Evo model featuring flush controls, comes in a choice of three finishes: Stainless Steel, Matt Black or Matt White

features rectangular LED spotlighting, making it both an elegant

to fit in with any modern kitchen. The Evo has a B energy rating and









Stainless Steel FBFE XS A52 FUN: 305.0675.745

Priced at £484





Stainless Steel FBFE XS A70 FUN: 305.0675.746

Priced at £527





White FBFE WH MATT A52

FUN: 305.0670.685

Priced at £484





Black FBFE BK MATT A52 FUN: 305.0670.688

Priced at £484





White

FBFE WH MATT A70 FUN: 305.0670.686

Priced at £527





Black FBFE BK MATT A70 FUN: 305.0670.687

Priced at £527

FEATURES BOX FLUSH EVO 52cm

Installation type	Built-In
Recirculating extraction	Yes
Ducted extraction	Yes
Rear venting	No
Energy class	В
Extraction speeds	3+i
Controls	Push button
Remote control	N/A
Motor type	SP800
Easy-fit	Yes
Charcoal Filter (p55)	Not Included
	112.0016.755
Lighting	LED Bar

EXTRACTION PERFORMANCE

Speed	Minimum	Maximum	Intensive
Air capacity (m³/h)	280	570	670
Input W			
Noise level (dB)	47	63	66



Speed	Minimum	Maximum	Intensive
Air capacity (m³/h)	280	570	670
Input W			
Noise level (dB)	47	63	66



INTEGRATA

Aluminium/Grey

Blending in with the rest of your kitchen units, this concealed, integrated hood provides affordable style.



Priced at £320

FEATURES			
Installation type	Built-I	n	
Recirculating extraction	n Yes		
Ducted extraction	Yes		
Rear venting	No		
Energy class	С		
Extraction speeds	3		
Controls	Slider		
Remote control	No		
Motor type	Energ	y 600	
Easy-fit	No		
Charcoal Filter (p55)	Not In	cluded	
	112.00	017.979	
Lighting	LED x	2	
EXTRACTION PERFO	RMANCE		
Speed	1 Minimum	2 Maximum	3 Intensive
Air capacity (m ³ /h)	300	440	570
Input	90	105	140

56

63

Noise level dB





Hood Model	Width (cm)	Minimum height / maximum height (with chimney)	Control	Motor	Power consumption motor (W)	Extraction speed settings	Energy rating	Automatic cut-off timer	Continuous 24hr ventlilation	Digital display	Charcoal filter	Perimetric extraction	Easy fit installation	Filter saturation indicator	Comfort light type	Remote control	Outlet tube diameter (mm)	Recommended positioning height above electric hob (mm)	Recommended positioning height above gas hob (mm)	Finish	FUN number	RRP Including VAT
Hob Extractor & Downdraft																						
Mythos 2gether																						
FMY 839 HI	83	N/A	Capacitative Touch	Multifan ++	7545	8+2xi	A+++	•	•	•	N/A			•	No		N/A	N/A	N/A	Black Glass	340.0597.249	£2719
Aspiration Kit																					112.0539.569	£266
Plinth Kit 6cm											G										112.0539.568	£363
Plinth Kit 10cm											Н										112.0539.570	£375
Maris 2gether																						
FMA 839 HI	83	N/A	Capacitative Touch	Multifan ++	7545	8+2xi	A++	•	•	•	N/A			•	No		N/A	N/A	N/A	Black Glass	340.0595.364	£2258
Aspiration Kit																					112.0539.569	£266
Plinth Kit 6cm											G										112.0539.568	£363
Plinth Kit 10cm											Н										112.0539.570	£375
Downdraft																						
FDW 908 IB XS	88	N/A	Capacitative Touch	Energy 800 Plus	277	4+i	В	•		•	1	•		•	LED Bar		150	N/A	N/A	Black Glass	110.0365.588	£1570
Wall-Mounted Hoods																						
AQ Sense Monitor																						
FKAS A80 KKZ1	80	455/650	Touch, Vocal control, Mobile APP	SPA+	250	3+i	Α	•	•	•	В			•	LED X 2	•	150	650	650	Black	330.0657.269	£3870
AQ Sense Vertical																						
FVAS A80BK	80	455/650	Touch, Vocal control, Mobile APP	SPA+	250	3+i	A+	•	•	•	В			•	LED X 3	•	150	450	450	Black	330.0657.270	£1290
Maris Free																						
MARIS FREE 80	80	700/1050	Capacitative Touch	Nautilus	137	3+i	А				Е	•	•	•	LED X 2		150	450	650	Metallic Glass	330.0542.181	£1329
Maris Drip Free																						
FVAD A90 BK MATT	90	455/650	Capacitative Touch	SPA+	250	3+i	А			•	В				LED X 2		150	450	450	Black	330.0657.418	£1183
Avant Silence																						
FLTN H45 X/BK GLASS A90 FRK	90	765/1010	Capacitative Touch	SPA++	270	3+i	A+	•	•	•	D			•	LED X 2		150	450	650	Stainless Steel/Black	325.0657.267	£1075
Maris																						
FMA 607 BK	60	500/1000	Capacitative Touch	SPA++	272	3+i	A+	•	•	•	В			•	LED X 2		150	450	450	Black	330.0550.057	£906
FMA 807 BK	80	500/1000	Capacitative Touch	SPA++	272	3+i	A+	•	•	•	В			•	LED X 2		150	450	450	Black	330.0550.058	£968
FMA 907 BK	90	500/1000	Capacitative Touch	SPA++	272	3+i	A+	•	•	•	В			•	LED X 2		150	450	450	Black	330.0550.059	£1028

Hood Model		Width (cm)	Minimum height / maximum height (with chimney)	Control	Motor	Power consumption motor (W)	Extraction speed settings	Energy rating	Automatic cut-off timer	Continuous 24hr ventlilation	Digital display	Charcoal filter	Perimetric extraction	Easy fit installation	Filter saturation indicator	Comfort light type	Remote control	Outlet tube diameter (mm)	Recommended positioning height above electric hob (mm)	Recommended positioning height above gas hob (mm)	Finish	FUN number	RRP Including VAT
Trendline Plus																							
TRENDLINE PLUS BK	70	70	365/650	Rotary	SPA+	272	3	В				В				LED X 2		150	550	650	Matt Black	321.0536.200	£719
TRENDLINE PLUS OY	770	70	365/650	Rotary	SPA+	272	3	В				В				LED X 2		150	550	650	Oyster	321.0536.201	£719
Evo Plus																							
FPJ 625 V BK/SS		60	912/1072	Capacitative Touch	SPA+	272	3+i	A				В	•			LED		150	450	450	Black	330.0590.444	£602
FPJ 725 V BK/SS		70	912/1072	Capacitative Touch	SPA+	272	3+i	А				В	•			LED		150	450	450	Black	330.0590.445	£640
FPJ 925 V BK/SS		90	912/1072	Capacitative Touch	SPA+	272	3+i	A				В	•			LED		150	450	450	Black	330.0590.446	£696
FPJ 625 V WH/SS		60	912/1072	Capacitative Touch	SPA+	272	3+i	А				В	•			LED		150	450	450	White	330.0590.441	£602
FPJ 725 V WH/SS	1	70	912/1072	Capacitative Touch	SPA+	272	3+i	А				В	•			LED		150	450	450	White	330.0590.442	£640
FPJ 925 V WH/SS	1	90	912/1072	Capacitative Touch	SPA+	272	3+i	A				В	•			LED		150	450	450	White	330.0590.443	£696
Tube Wall																							
FTU PLUS 3707 XS		37	N/A	Push Button	SPA+	272	3+i	A				D	•		•	LED X 2	Opt	150	550	550	Stainless Steel	335.0590.492	£602
Tube Wall Glass (option	nal)																					112.0157.281	£335
Smart Deco																							
FSMD 508 GY		50	395/535	Rotary	SP600 A+	233	3	А				В				LED Bar		150	650	650	Soft Grey	335.0589.426	£598
FSMD 508 GN		50	395/535	Rotary	SP600 A+	233	3	А				В				LED Bar		150	650	650	Green	335.0589.427	£598
FSMD 508 YL		50	395/535	Rotary	SP600 A+	233	3	А				В				LED Bar		150	650	650	Mustard	335.0589.428	£598

For up to date pricing, please go to franke.co.uk/brochures



Hood Model	Width (cm)	Minimum height / maximum height (with chimney)	Control	Motor	Power consumption motor (W)	Extraction speed settings	Energy rating	Automatic cut-off timer	Continuous 24hr ventlilation	Digital display	Charcoal filter	Perimetric extraction	Easy fit installation	Filter saturation indicator	Comfort light type	Remote control	Outlet tube diameter (mm)	Recommended positioning height above electric hob (mm)	Recommended positioning height above gas hob (mm)	Finish	FUN number	RRP Including VAT
Format 45																						
FDF EV8 60 XS	60	790/1060	Push Button	SP 800	193	3+i	В				D				LED X 2		150	650	650	Stainless Steel	325.0599.575	£343
FDF EV8 70 XS	70	790/1060	Push Button	SP 800	193	3+i	В				D				LED X 2		150	650	650	Stainless Steel	325.0599.576	£349
FDF EV8 90 XS	90	790/1060	Push Button	SP 800	193	3+i	В				D				LED X 2		150	650	650	Stainless Steel	325.0599.549	£363
FDF EV8 90 BK	90	790/1060	Push Button	SP 800	193	3+i	В				D				LED X 2		150	650	650	Black	325.0599.574	£395
T-Glass Nice																						
FGL 625 XS NP	60	725/1000	Push Button	SP 800	252	3+i	В				D		•		LED X 2		150	500	650	Stainless Steel	325.0590.997	£327
FGL 925 XS NP	90	725/1000	Push Button	SP 800	252	3+i	В				D		•		LED X 2		150	500	650	Stainless Steel	325.0590.996	£363
T-Glass Ray																						
FGC 625 XS NP	60	725/1000	Push Button	SP 800	252	3+i	В				D		•		LED X 2		150	500	650	Stainless Steel	325.0591.034	£327
FGC 725 XS NP	70	725/1000	Push Button	SP 800	252	3+i	В				D		•		LED X 2		150	500	650	Stainless Steel	325.0591.035	£340
FGC 925 XS NP	90	725/1000	Push Button	SP 800	252	3+i	В				D		•		LED X 2		150	500	650	Stainless Steel	325.0591.036	£363
Gavia																						
FDL 665XSL 1	60	640	Push Button	SP400	133	3	D				В				LED X 2		150	500	650	Stainless Steel	320.0521.537	£220
FDL 665 BK	60	640	Push Button	SP400	133	3	D				В				LED X 2		150	500	650	Black	320.0588.862	£240
FDL 965XSL 1	90	640	Push Button	SP400	133	3	D				В				LED X 2		150	500	650	Stainless Steel	320.0521.538	£233
FDL 995 BK	90	640	Push Button	SP400	133	3	D				В				LED X 2		150	500	650	Black	320.0595.095	£252

Hood Model	Width (cm)	Minimum height / maximum height (with chimney)	Control	Motor	Power consumption motor (W)	Extraction speed settings	Energy rating	Automatic cut-off timer	Continuous 24hr ventlilation	Digital display	Charcoal filter	Perimetric extraction	Easy fit installation	Filter saturation indicator	Comfort light type	Remote control	Outlet tube diameter (mm)	Recommended positioning height above electric hob (mm)	Recommended positioning height above gas hob (mm)	Finish	FUN number	RRP Including VAT
Joy				_								_	-	_		_				_	_	_
FJO 624 XS	60	640	Push Button	New Smile 400	133	3	D				L				LED X 2		150	500	650	Stainless Steel	320.0545.169	£141
FJO 924 XS	90	640	Push Button	New Smile 400	133	3	D				L				LED X 2		150	500	650	Black	320.0545.172	£162
Island Hoods																						
Avant Silence FTLN I H45 X/BI GLASS A90	90	925/1000	Capacitative touch	SPA++	270	3+i	A+	•	•	•	D			•	LED X4		150	500	650	Stainless Steel/Black	325.0657.268	£1505
Smart Suspended																						
FSMS F42 SS/BK MAT	42	N/A	Push Button	SPA+	250	3+i	А				В				LED X 2		N/A	650	650	Stainless Steel	345.0654.870	£1064
FSMS F42 WH MATT	42	N/A	Push Button	SPA+	250	3+i	А				В				LED X 2		N/A	650	650	White	345.0654.932	£1064
FSMS F42 BK MATT	42	N/A	Push Button	SPA+	250	3+i	А				В				LED X 2		N/A	650	650	Black	345.0654.933	£1064
Tube Island																						
FTU PLUS 3707 IXS	37	N/A	Push Button	EVO Plus	272	3+i	Α				D	•	•	•	LED X 2	Opt	150	550	550	Stainless Steel	335.0591.195	£966
Tube Island Glass (optional)																					112.0050.075	£348
T-Glass Linear																						
FGL 925 I XS NP	90	880/1200	Push Button	SP 800	252	3+i	В				D				LED X 4		150	500	650	Stainless Steel	325.0590.061	£687
T-Glass Curved																						
FGC 925 I XS NP	90	725/1000	Push Button	SP 800	252	3+i	В				D				LED X 4		150	500	650	Stainless Steel	325.0590.064	£687
Ceiling Hoods																						
AQ Sense FCAS A90 XS																						
TOAS AYU AS	90	N/A	Vocal control, Mobile APP	SPA+	250	3+i	А	•	•		В		•	•	LED Bar x2	•	150	650	650	Stainless Steel	350.0657.264	£1720
Mythos Flat Ceiling																						
FMYCF 906 WH	90	N/A	Remote	Radical Brushless	145	3+i	A	•			A			•	Adjustable LED	•	150	650	650	White Glass	350.0518.554	£1933

Hood Model	Width (cm)	Minimum height / maximum height (with chimney)	Control	Motor	Power consumption motor (W)	Extraction speed settings	Energy rating	Automatic cut-off timer	Continuous 24hr ventlilation	Digital display	Charcoal filter	Perimetric extraction	Easy fit installation	Filter saturation indicator	Comfort light type	Remote control	Outlet tube diameter (mm)	Recommended positioning height above electric hob (mm)	Recommended positioning height above gas hob (mm)	Finish	FUN number	RRP Including VAT
Maris Flat Ceiling																						
FCFL 906 XS/2	90	N/A	Remote	MULTIFAN A++	220	3+i	A+	•			A			•	LED X4	•	150	650	650	Stainless Steel	350.0663.649	£1087
FCFL 906 WH/2	90	N/A	Remote	MULTIFAN A++	220	3+i	A+	•			А			•	LED X4	•	150	650	650	White	350.0663.721	£1134
FCFL 906 BL/2	90	N/A	Remote	MULTIFAN A++	220	3+i	A+	•			A			•	LED X4	•	150	650	650	Black	350.0663.650	£1134
Under Cabinet Hoods																						
Atmos Steam Off																						
ATMOS 604	60	N/A	Buttons	ENERGY C	125	3+i	Α	•			J		•		LED	Opt	150	500	500	Stainless Steel	305.0504.069	£906
ATMOS 904	90	N/A	Buttons	ENERGY C	125	3+i	А	•			J		•		LED	Opt	150	500	500	Stainless Steel	305.0504.066	£953
Box Flush Premium																						
FBFP XS A52	52	N/A	Push button, Vocal control, Mobile APP	SPA+	250	3+i	В	•	•		В	•	•		LED Bar	•	150	450	530	Stainless Steel	305.0665.368	£645
FBFP XS A70	70	N/A	Push button, Vocal control, Mobile APP	SPA+	250	3+i	A	•	•		В	•	•		LED Bar	•	150	450	530	Stainless Steel	305.0665.369	£688
Box Flush EVO																						
FBFE XS A52	52	N/A	Push Button	SP800		3+i	В				В	•	•		LED Bar		150	450	650	Stainless Steel	305.0675.745	£484
FBFE XS A70	70	N/A	Push Button	SP800		3+i	В				В	•	•		LED Bar		150	450	650	Stainless Steel	305.0675.746	£527
FBFE WH MATT A52	52	N/A	Push Button	SP800		3+i	В				В	•	•		LED Bar		150	450	650	White	305.0670.685	£484
FBFE WH MATT A70	70	N/A	Push Button	SP800		3+i	В				В	•	•		LED Bar		150	450	650	White	305.0670.686	£527
FBFE BK MATT A52	52	N/A	Push Button	SP800		3+i	В				В	•	•		LED Bar		150	450	650	Black	305.0670.688	£484
FBFE BK MATT A70	70	N/A	Push Button	SP800		3+i	В				В	•	•		LED Bar		150	450	650	Black	305.0670.687	£527
Integrata																						
FFI 622 GR	60	N/A	Electro- mechanical Slider	SP800	252	3	С				М				LED X 2		150	650	650	Stainless Steel	310.0518.755	£320

ADDITIONAL ACCESSORIES

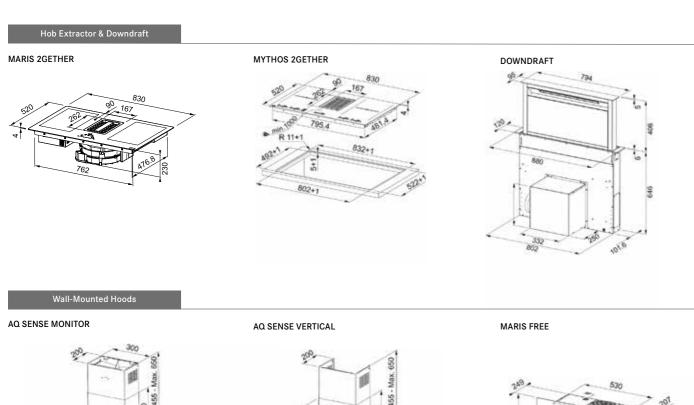
Carbon Filters

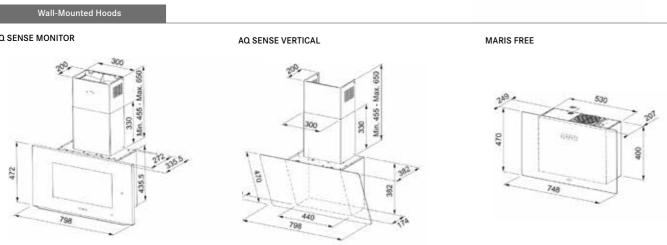
Carbon Filters increase filtration efficiency and are required on all recycling hood units. Used to catch unwanted odours, they are supplied in either circular or square format, depending on the model of your hood. Please check models for correct configuration.

FILTER	FUN NUMBER	RRP (Inc. VAT)
А	112.0339.360	£108
В	112.0016.755	£26
С	112.0543.478	£258
D	112.0016.756	£26
E	112.0512.466	£30
F	112.0547.940	£325
G	112.0548.447	£172
Н	112.0548.448	£221
I	112.0262.703	£235
J	112.0542.064	£56
К	112.0470.631	£50
L	112.0067.942	£26
М	112.0017.979	£26

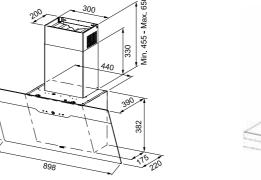
PRODUCT	FUN NUMBER	RRP (Inc. VAT)
Optional Remote Control	112.0174.991	£59

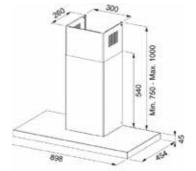
TECHNICAL DRAWINGS

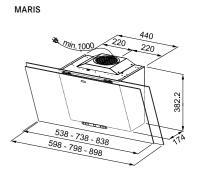


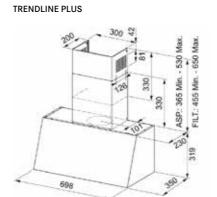


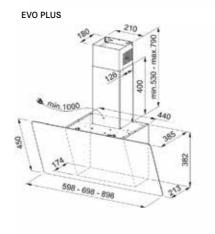
MARIS DRIP FREE AVANT SILENCE

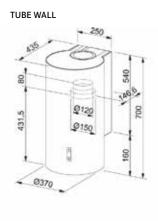






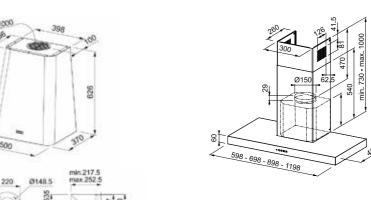




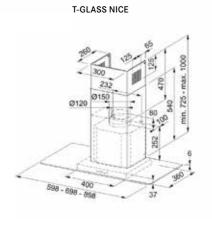


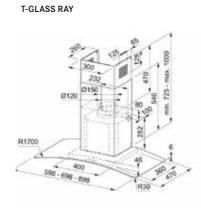


Ø197.5

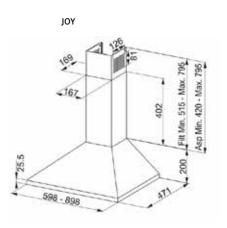


FORMAT 45





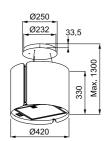




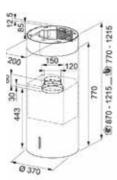
AVANT SILENCE



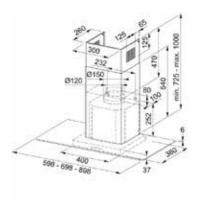
SMART SUSPENDED



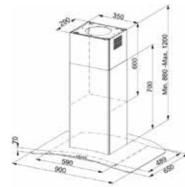
TUBE ISLAND



T-GLASS LINEAR



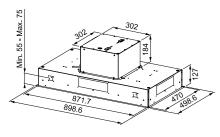
T-GLASS CURVED



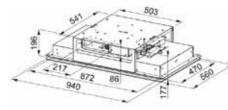
Note: 90cm model only available in the UK.

Ceiling Hoods

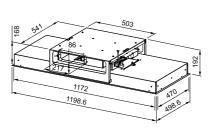
AQ SENSE



MYTHOS FLAT



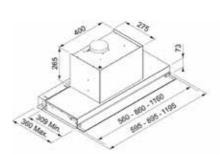
MARIS FLAT



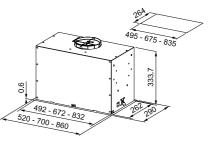
Under Cabinet Hoods

ATMOS STEAM OFF

Atmos 604 requires 60cm cabinet Atmos 904 requires 90cm cabinet



BOX PLUS PREMIUM



BOX FLUSH EVO

