# URBAN APPLIANCES







With European influences and the latest design trends at the forefront, Franke appliances strive for practicality, style and elegance to make your kitchen wonderful.

#### QUALITY

-

DESIGN

Founded on precise engineering and traditional craftsmanship, Franke prides itself on producing appliances of the highest quality and reliability.

#### SWISS HERITAGE

With over a century of Swiss design, Franke's reputation for expertise and innovation is known all over the world.



The success of Franke is founded on engineering combined with traditional craftmanship, mixed with cutting edge design. Over 100 years later, their principles haven't changed, which has helped Franke to become one of the world's leading providers of home solutions.

Franke believes that every kitchen should be as unique as you are. It should be a place where you feel free to cook, eat, entertain, celebrate and more.





#### WONDERFULLY CLEVER

Imagine a kitchen where everything works together, looks great and has a purpose. A kitchen where all components are designed to help you enjoy your day more. This is how Franke approach the design of their home solutions. The hard work has been put in to ensure the perfect balance of style, comfort and functionality to your kitchen.

#### WONDERFULLY INNOVATIVE

For over 100 years Franke have been tirelessly improving and innovating their products and services. This history and experience has helped them design and create home solutions and products that prove themselves day-in and day-out around the world.



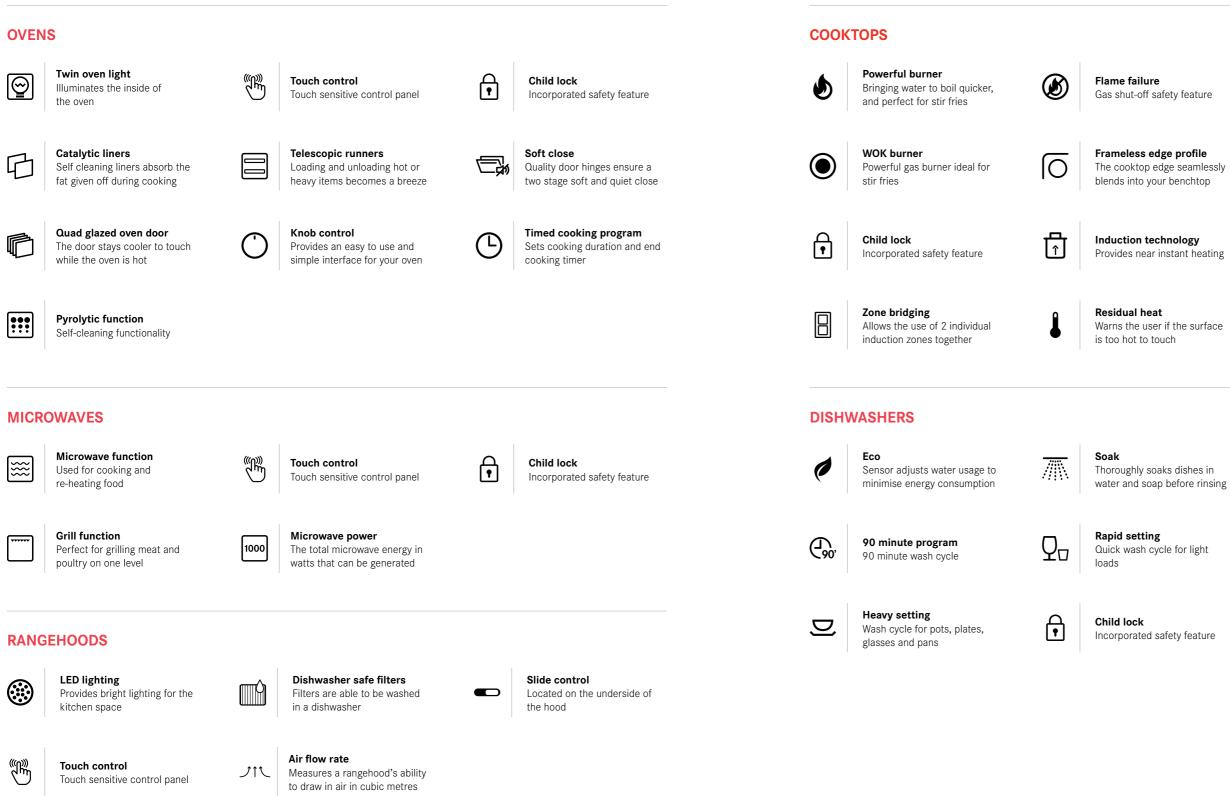


# **OVERVIEW OF FEATURES**

Refer to the product page for each model specific features

# **OVERVIEW OF FEATURES**

Refer to the product page for each model specific features











X 5

Cast-iron trivets Sturdy support for heavy pans

۲ ۲

Touch control Touch sensitive control panel

\$\$\$ Ű Keep warm Keeps your food warm once it has finished cooking

Pause recall Pause and resume your cooking at any time

Ū

₫

Intensive setting Wash cycle for heavy pots,

Ideal for washing fragile items

**Glass setting** 

pans and dishes





# **URBAN APPLIANCES**

# **URBAN APPLIANCES**

#### **OVENS**

#### **60CM 5 FUNCTION OVEN 60CM 10 FUNCTION OVEN 60CM PYROLYTIC 16 FUNCTION OVEN** FCE60M5B FCE60M10B FCE60P16B2 FRG302S1 LS CODE 7112484 **LS CODE** 7112485 **LS CODE** 7112486 LS CODE 7112488 594 x 594 x 569mm 594 x 594 x 569mm 594 x 594 x 569mm (F) ۳ $\mathbf{\hat{\cdot}}$ $\widehat{\bullet}$ $\square$ $\bigcirc$ Ċ ٩ Knob Timed Cooking Touch Child Touch Child Powerful Cast Iron Soft Close Soft Close Control Program Controls Lock Controls Lock Trivets Burner ••• Telescopic Telescopic Pyrolytic Runner Runner Function

#### 90CM 10 FUNCTION OVEN FCE90M10B



894 x 482 x 545mm











## **GAS COOKTOPS**







\*All gas cooktops are pre-set to Natural Gas. LPG fittings are included.

Flame

Failure

#### 90CM STAINLESS STEEL GAS COOKTOP FCG905S1

### LS CODE 7112491

# FCG905B1

#### **LS CODE** 7112492



880 x 510 x 87mm

Trivets



۲ Flame



 $\bigcirc$ WOK Burner

Burner

 $\bigcirc$ WOK Burner

٩

Powerful

Burner

\*All gas cooktops are pre-set to Natural Gas. LPG fittings are included.





#### 60CM STAINLESS STEEL GAS COOKTOP



600 x 510 x 87mm



۲ Flame Failure

#### 60CM BLACK GLASS GAS COOKTOP FCG604B1

**LS CODE** 7112490



590 x 520 x 55mm



Burner

 $\square$ Cast Iron Trivets



90CM BLACK GLASS GAS COOKTOP

860 x 520 x 55mm



Trivets

۲





LINCOLN



# **URBAN APPLIANCES**

# **URBAN APPLIANCES**

**UPRIGHT COOKER** 

**LS CODE** 7112510

FCDU905B1

Ċ

Knob

 $\square$ 

Trivets

90CM UPRIGHT COOKER

#### **ELECTRIC COOKTOPS**







 $\overline{O}$ 

Framless

Edge Profile

 $\mathbf{\hat{\cdot}}$ 

Child

Lock

ð

Keep Warm

Function

**60CM INDUCTION COOKTOP** 

90CM CERAMIC COOKTOP FCE905B1 **LS CODE** 7112496



880 x 520 x 46mm



ð Keep Warm Residual Heat

Framless Edge Profile Indicator Function

 $\overline{O}$ 



Runner

 $\bigcirc$ Timed Cooking Telescopic Control Program





FCMWC38B1

**LS CODE** 7112502

#### **MICROWAVE OVENS**

45CM MICROWAVE OVEN FCMWS25B1

LS CODE 7112501



594 x 388 x 401mm







Grill	Mi
Functions	

(F))

Touch

Controls

#### **30CM INDUCTION COOKTOP** FSM302IBK

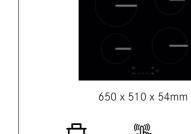
LS CODE 7114536



284 x 510 x 54mm



б Residual Heat Framless Indicator Edge Profile



(M))

Touch

Residual Heat

Indicator

FSM654IBK

**LS CODE** 7114505

(F)) Î Induction Touch Technology Controls

 $\overline{\mathbb{O}}$ Residual Heat Framless Edge Profile Indicator

90CM INDUCTION COOKTOP FCI905B1

LS CODE 7112497

**↑** 

 $(\mathbf{I})$ 

Pause &

Recall



880 x 520 x 54mm

┍ (F) Touch Child Induction Lock Technology Controls

Residual Heat

Zone Bridging



Ð Keep Warm Indicator Function

Edge Profile





FRANKE IS SWISS





#### 45CM COMBINATION MICROWAVE OVEN



594 x 455 x 536mm





Microwave Functions

Power





# **URBAN APPLIANCES**

# **URBAN APPLIANCES**

#### RANGEHOODS

52CM UNDERCUPBOARD RANGEHOOD FCUH52XSAU

LS CODE 7112505



520 x 254 x 296mm

90CM UNDERCUPBOARD RANGEHOOD

900 x 307 x 296mm

LED Lighting

Dishwasher

Safe Filters



ノに 930 m³/h

Air Flow Rate

FCUH90BAU

Slide

Controls

ノた

800 m³/h

Air Flow Rate

LS CODE 7112508



ΠΠÛ

Dishwasher

Safe Filters



FCUH90XSAU

900 x 254 x 296mm

(F)  $\odot$ Touch LED Lighting Controls

ΠÜ

Dishwasher

Safe Filters

90CM UNDERCUPBOARD RANGEHOOD

JIL 980 m³/h Air Flow Rate

FTC632XSAU

LS CODE 7112503

52CM UNDERCUPBOARD RANGEHOOD FCUH52BAU

**LS CODE** 7112506



520 x 307 x 296mm

Ĥ

Safe Filters



JIL 600 m<sup>3</sup>/h Air Flow Rate

#### RANGEHOODS



Dishwasher LED Lighting Safe Filters



#### **DISHWASHERS**

Slide

Controls

JIL

870 m³/h

Air Flow Rate



\*Door panel and kickplate not included



598 x 196 x 300mm ΠĤ Slide Dishwasher LED Lighting Controls Safe Filters ノた

90CM SLIDE OUT RANGEHOOD FTC922XSAU

LS CODE 7112504



ノに 645 m³/h Air Flow Rate



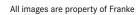
LED Lighting











**60CM SLIDE OUT RANGEHOOD** 



380 m³/h Air Flow Rate

Slide Controls

Safe Filters

Lock 0

 $\overline{\mathbf{Q}}^{\mathbf{D}}$ 










#### FCDW60FI **LS CODE** 7112500 598 x 815 x 570mm 598 x 815 x 550mm $\mathbf{\bullet}$ D Ū Ū Child Intensive Heavy Intensive Lock Ω̈́ Ω̈́ **€**,,, 0 90 Minute Glass Eco Glass Cycle $\overline{\mathbb{A}}$ $Q_{\Box}$ $\overline{\mathbb{Z}}$ Soak Rapid Soak

**60CM FULLY INTEGRATED DISHWASHER** 



LINCOLN



# Order Your Way



ENTRANCE

Order via our Online Store



Call our National Customer Support Centre 1300 551 919

23 branches located around Australia



**Dedicated Territory Managers** 

For all warranty enquiries and service calls please email **HS-Customercare.AU@franke.com** or call **03 9700 9100.** Visit franke.com for more info.



National Customer Support CentrePh:1300 551 919Fax:1300 739 656



Get social

@lincolnsentry@lincolnsentry

Lincoln Sentry Group Pty Ltd



BR0169CH